

## Second Quarter of 2021 Earnings Call

## **Huazhu Group Limited**

(NASDAQ: HTHT and HKEX: 1179)

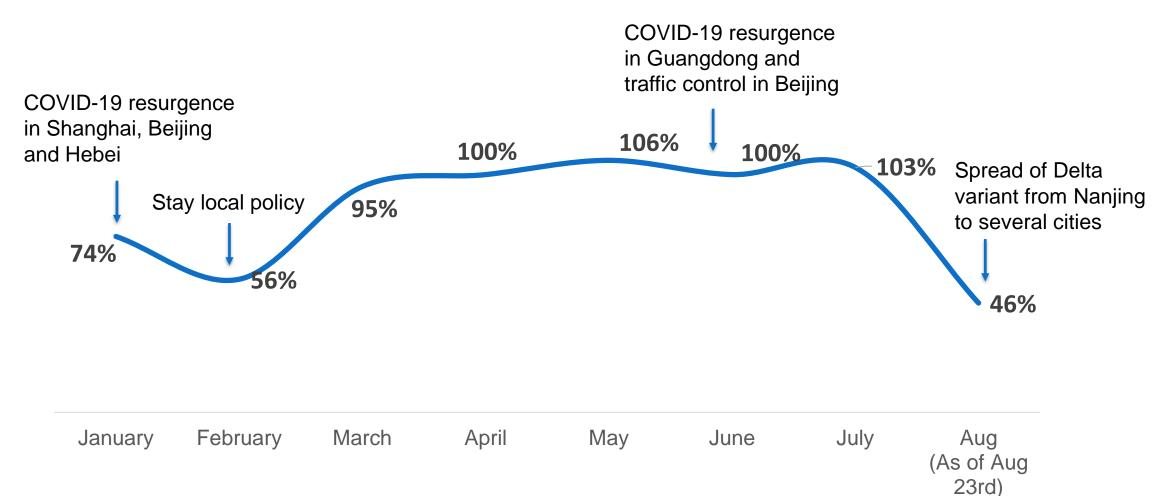
Aug 25, 2021

### **AGENDA**

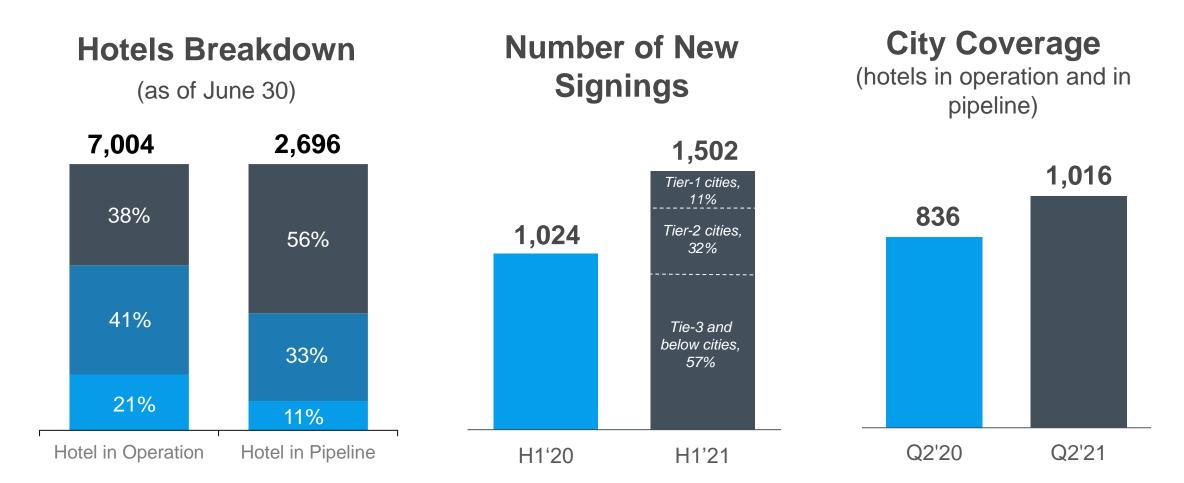
- 2Q2021 Business Updates
- 2Q2021 Operational and Financial Review
- COVID-19 Updates and Guidance
- Q and A
- Appendix

## RevPAR in late July Start to Decline for the Spread of Delta Variant 从七月下旬开始RevPAR受新一轮疫情影响同比2019年开始下滑

#### Blended RevPAR in 2021 as % of 2019



## New Signings Hit a Record High in 2021H1 上半年新签约创新高



■ Tier-3 and below Cities
■ Tier-2 Cities
■ Tier-1 Cities

## Multi-Brand Strategy in Upper Midscale Segment 多品牌探索中高档酒店市场机会













#### • As of Q2'21:

406 hotels in operation248 hotels in pipeline

#### Target:

1000+ Hotels in 2023 (in operation and in pipeline)

# Joint Hotel Brand between Steigenberger and Porsche Design Group 施柏阁携手保时捷设计合作全新酒店品牌







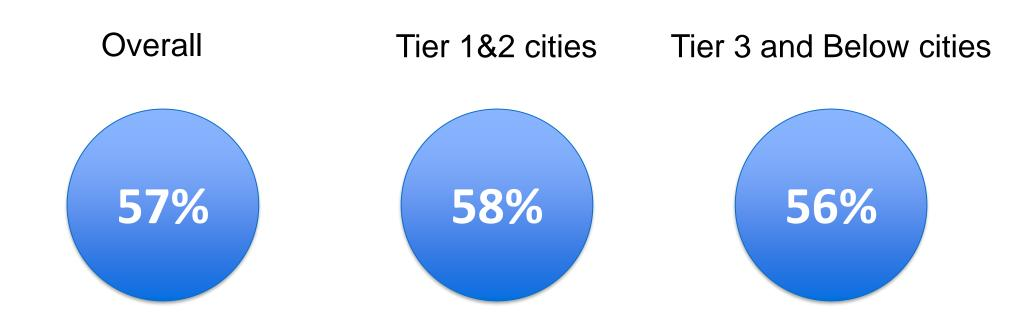
**STEIGENBERGER** 

PORSCHE DESIGN

HOTELS

## CRS Contribution Increased in Lower Tier Cities 低线城市中央预定贡献占比增加

### **CRS Contribution by City Tier in Q2'21**



## Data Security is of Our Highest Priority 数据安全是华住的生命线

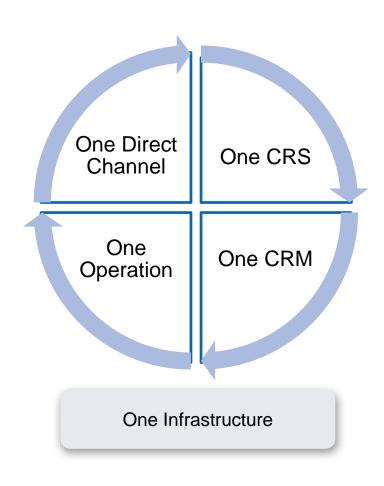
#### **ISO27001/27701** Certificate



### **Compliance of PCI-DSS**



## One Global Digital Platform Ready for Massive Rollout In DH 全球数字化平台进入DH规模化推广阶段



## One Global Share Service Digital Platform

- Seamless Guest Journey
- Efficiency-driven hotel operation
- Centralized business model globally

Target to roll out to 70% of DH hotels by the end of 2021 and 100% by the end of 2022

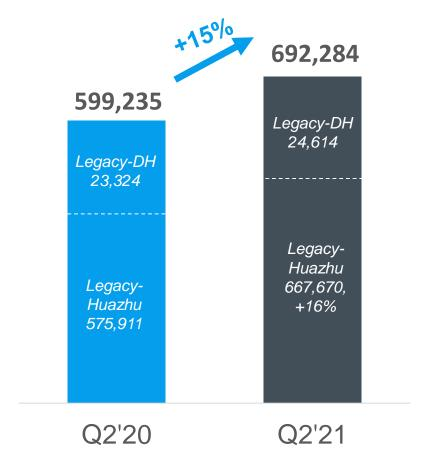
### **AGENDA**

- 2Q2021 Business Updates
- 2Q2021 Operational and Financial Review
- COVID-19 Updates and Guidance
- Q and A
- Appendix

## Hotel Network Continued to Expand 酒店网络持续扩张

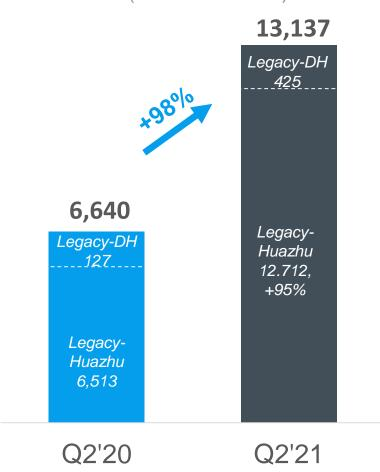
#### **Hotel Network Expansion**

(Number of rooms in operation)



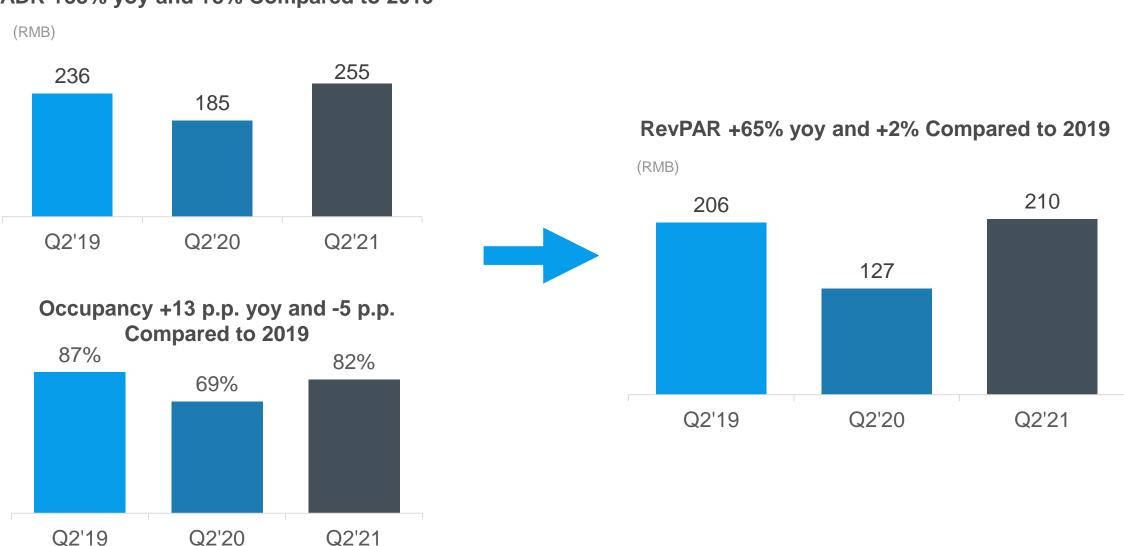
#### **Hotel Turnover**

(in RMB millions)

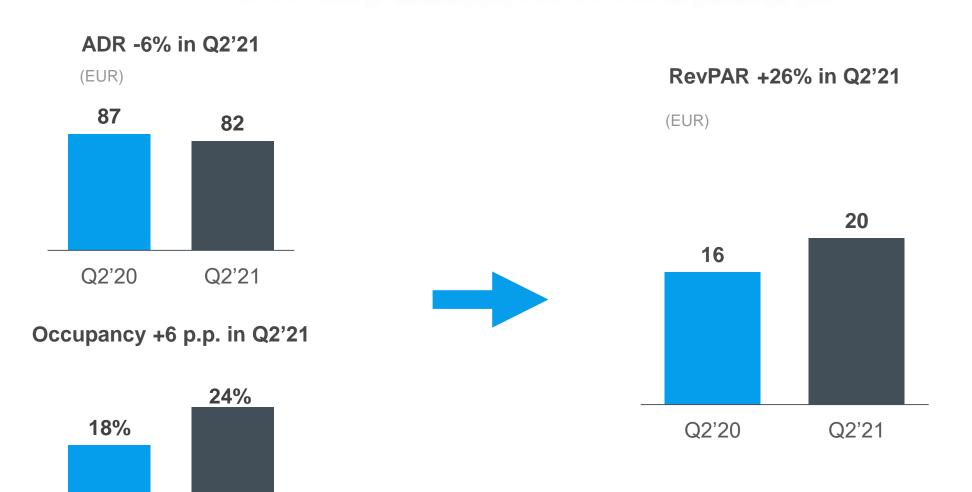


## Legacy-Huazhu - Blended RevPAR Increased in Q2'21 yoy 华住中国-二季度混合RevPAR同比增长

**ADR** +38% yoy and +8% Compared to 2019



## Legacy-DH - Blended RevPAR Increased in Q2'21 yoy DH-二季度混合RevPAR同比增长

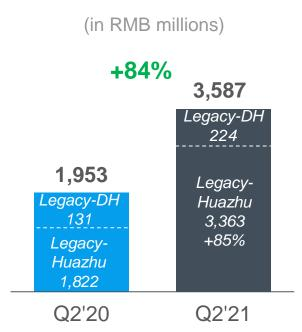


Q2'20

Q2'21

## Net Revenues: Q2'21 Increased 84% 营收二季度增长84%

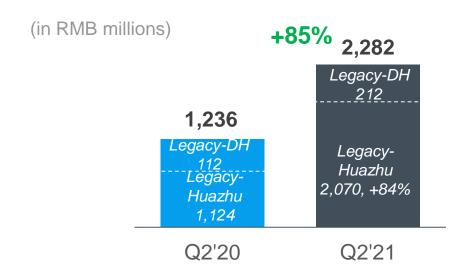
#### **Net Revenues**



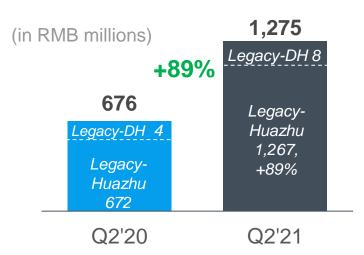
## Manachised and Franchised Hotels Revenue as % of Net Revenues

|               | Q2'20 | Q2'21 |
|---------------|-------|-------|
| Huazhu Group  | 35%   | 36%   |
| Legacy-Huazhu | 37%   | 38%   |

#### **Net Revenues from Leased and Owned Hotels**



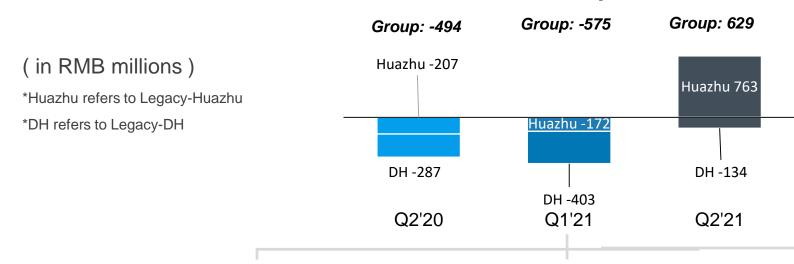
#### **Net Revenues from Manachised and Franchised Hotels**

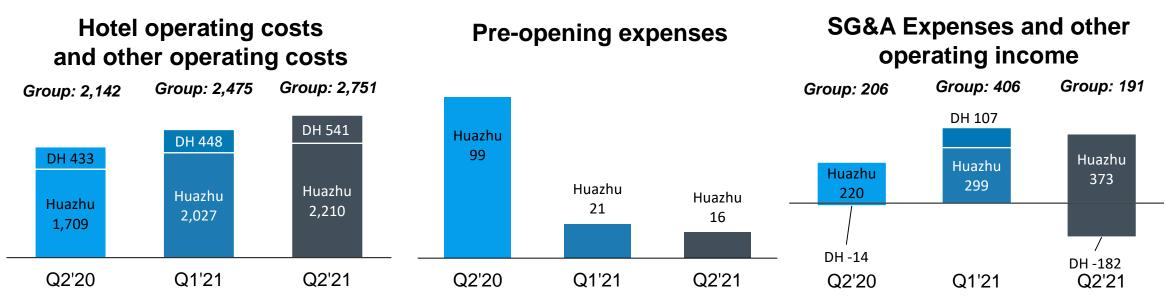


## Q2'21 Operating Income Turned Positive

### 二季度经营利润转亏为盈

#### **Income from Operations**

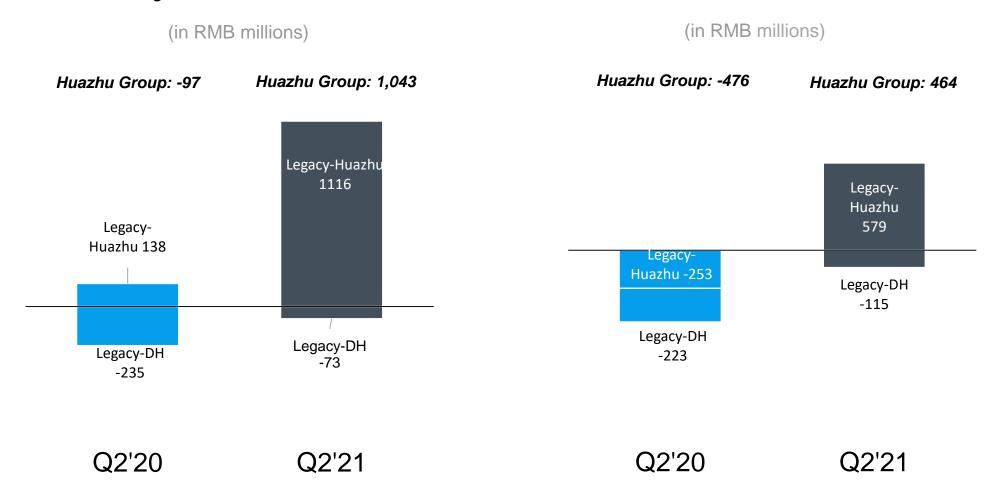




## Adjusted EBITDA and Adjusted Net Income in Q2'21 二季度调整后的EBITDA和净利润情况

### **Adjusted EBITDA**

### **Adjusted Net Income**



Adjusted EBITDA and adjusted net income excludes unrealized gains/ (losses) from fair value changes of equity securities and share-based compensation expenses.

### **AGENDA**

- 2Q2021 Business Updates
- 2Q2021 Operational and Financial Review
- COVID-19 Updates and Guidance
- Q and A
- Appendix

## COVID-19 Update 疫情情况更新

- Improved liquidity:
  - 1. Net debt **RMB4.4 billion** at June 30, 2021
- Increased available cash and bank facilities at June 30, 2021
  - 1. Cash balance RMB6.2 billion
  - 2. Legacy-Huazhu Banks facilities Unutilized bank facilities of RMB6.8 billion

## COVID-19 Update - Deutsche Hospitality DH疫情情况更新

- DH occupancy rises continuously from about 19% in Q1, 24% in Q2 and roughly 50% in August, 2021.
- 93% or 114 of the 122 hotels remained open at beginning of August 2021.
- As of August 23<sup>rd</sup>, about 64% Germans have received at least one shot of vaccine and 59% Germans have received two shots.
- Short-time worker compensation received as of August 2021 amounted to EUR 15.8 million and the policy provides continuing compensation until December 31, 2021.
- Signed lease waivers since the outbreak of Covid-19 achieved EUR 12.9 million, 3.3million more than last quarter; further negotiations are continuing.
- EUR 38 million subsidy from the German government was received and recorded in the 2<sup>nd</sup> quarter of 2021.
- Available bank credit lines totaling EUR 12 million at June 30, 2021.

## Guidance 业绩指引

#### Q3 2021

- Net revenues vs. Q3 2020
  - Grow 8%-12%
  - Excluding DH Grow 4-8%
- Net revenue vs. Q3 2019
  - Grow 12%-16%
  - Excluding DH Decline 3%-7%

### Full year 2021

- Net revenue vs.2020
  - Grow 29%-33%
  - Excluding DH Grow 34-38%
- Net revenue vs. 2019
  - Grow 17%-21%
  - Excluding DH Grow 2-6%

• Guidance is based on our current expectation that the recent Delta Variant of COVID-19 resurgence can be well contained by the beginning of September and there will be no massive resurgence of COVID-19 in the remaining of the year.

### **AGENDA**

- 2Q2021 Business Updates
- 2Q2021 Operational and Financial Review
- COVID-19 Updates and Guidance
- Q and A
- Appendix

### **AGENDA**

- 2Q2021 Business Updates
- 2Q2021 Operational and Financial Review
- COVID-19 Updates and Guidance
- Q and A
- Appendix

## Same-Hotel Operational Data by Segment 同店经营数据

Same-hotel operational data by segment

#### Operational hotels excluding hotels under requisition

|                                     | Number of hotels in operation |       | Same-hotel RevPAR |                       | Same-hotel ADR |                       | Same-hotel Occupancy |            |                       |       |           |
|-------------------------------------|-------------------------------|-------|-------------------|-----------------------|----------------|-----------------------|----------------------|------------|-----------------------|-------|-----------|
|                                     | As of                         | f     | For the qua       | For the quarter ended |                | For the quarter ended |                      |            | For the quarter ended |       |           |
|                                     | June 3                        | 0,    | June              | <b>30</b> ,           | yoy obongo     | Jun                   | e 30,                | you shange | June 30               | ), y  | oy change |
|                                     | 2020                          | 2021  | 2020              | 2021                  | yoy change     | 2020                  | 2021                 | yoy change | 2020                  | 2021  | (p.p.)    |
| Economy hotels                      | 3,017                         | 3,017 | 107               | 168                   | 57.7%          | 146                   | 196                  | 34.4%      | 73.1%                 | 85.8% | +12.7     |
| Leased and owned hotels             | 408                           | 408   | 109               | 191                   | 75.7%          | 154                   | 227                  | 47.6%      | 70.8%                 | 84.2% | +13.5     |
| Manachised and<br>franchised hotels | 2,609                         | 2,609 | 106               | 163                   | 53.6%          | 144                   | 189                  | 31.3%      | 73.7%                 | 86.2% | +12.5     |
| Midscale and upscale hotels         | 1,520                         | 1,520 | 172               | 272                   | 57.8%          | 254                   | 336                  | 32.3%      | 68.0%                 | 81.0% | +13.1     |
| Leased and owned hotels             | 213                           | 213   | 182               | 316                   | 73.3%          | 285                   | 405                  | 42.3%      | 64.0%                 | 77.9% | +13.9     |
| Manachised and<br>franchised hotels | 1,307                         | 1,307 | 170               | 262                   | 54.1%          | 247                   | 321                  | 29.9%      | 68.9%                 | 81.7% | +12.8     |
| Total                               | 4,537                         | 4,537 | 133               | 210                   | 58.1%          | 187                   | 250                  | 33.9%      | 71.1%                 | 83.9% | +12.8     |

|                                     |       | hotels in operation As of une 30, | Same-hotel R<br>For the quarte<br>June 30 | er ended<br>0, | ah         | Same-hote For the quarte June 3 | er ended<br>0, |            | Same-hotel Od<br>For the quarte<br>June 3 | er ended | yoy change |
|-------------------------------------|-------|-----------------------------------|---|----------------|------------|---------------------------------|----------------|------------|---|----------|------------|
|                                     | 2019  | 2021                              | 2019                                      | 2021           | yoy change | 2019                            | 2021           | yoy change | 2019                                      | 2021     | (p.p.)     |
| Economy hotels                      | 2,308 | 2,308                             | 179                                       | 168            | -5.9%      | 193                             | 195            | 1.2%       | 92.5%                                     | 86.0%    | -6.5       |
| Leased and owned hotels             | 392   | 392                               | 202                                       | 187            | -7.2%      | 217                             | 223            | 2.9%       | 93.3%                                     | 84.1%    | -9.2       |
| Manachised and<br>franchised hotels | 1,916 | 1,916                             | 172                                       | 163            | -5.6%      | 187                             | 188            | 0.8%       | 92.3%                                     | 86.5%    | -5.8       |
| Midscale and upscale hotels         | 931   | 931                               | 285                                       | 269            | -5.7%      | 337                             | 338            | 0.1%       | 84.6%                                     | 79.7%    | -4.9       |
| Leased and owned hotels             | 184   | 184                               | 350                                       | 311            | -11.1%     | 406                             | 401            | -1.4%      | 86.1%                                     | 77.7%    | -8.5       |
| Manachised and<br>franchised hotels | 747   | 747                               | 264                                       | 255            | -3.3%      | 314                             | 317            | 1.1%       | 84.1%                                     | 80.4%    | -3.7       |
| Total                               | 3,239 | 3,239                             | 216                                       | 203            | -5.7%      | 240                             | 243            | 1.0%       | 89.7%                                     | 83.8%    | -6.0       |

## Number of Hotels and Rooms 酒店数量和房间数量

| As of June, 2021 | As | of | June. | . 2021 |
|------------------|----|----|-------|--------|
|------------------|----|----|-------|--------|

|                                | Total         |         |                 |  |  |
|--------------------------------|---------------|---------|-----------------|--|--|
|                                | Hotels        | Rooms   | Unopened hotels |  |  |
|                                | in ope        | ration  | in pipeline     |  |  |
| Economy hotels                 | 4,465         | 370,297 | 1,307           |  |  |
| HanTing Hotel                  | 2,834         | 260,252 | 740             |  |  |
| Hi Inn                         | 430           | 25,419  | 83              |  |  |
| Elan Hotel                     | 976           | 60,645  | 431             |  |  |
| Ibis Hotel                     | 211           | 22,320  | 41              |  |  |
| Zleep Hotels                   | 14            | 1,661   | 12              |  |  |
| Midscale hotels                | 2,146         | 241,370 | 1,121           |  |  |
| Ibis Styles Hotel              | 78            | 9,046   | 19              |  |  |
| Starway Hotel                  | 477           | 39,524  | 279             |  |  |
| JI Hotel                       | 1,203         | 148,008 | 616             |  |  |
| Orange Hotel                   | 360           | 40,285  | 202             |  |  |
| CitiGO Hotel                   | 28            | 4,507   | 5               |  |  |
| Upper midscale hotels          | 406           | 60,926  | 248             |  |  |
| Crystal Orange Hotel           | 129           | 17,517  | 60              |  |  |
| Manxin Hotel                   | 68            | 6,764   | 54              |  |  |
| Madison Hotel                  | 31            | 4,745   | 40              |  |  |
| Mercure Hotel                  | 117           | 19,786  | 57              |  |  |
| Novotel Hotel                  | 13            | 3,579   | 17              |  |  |
| IntercityHotel                 | 48            | 8,535   | 20              |  |  |
| Upscale hotels                 | 103           | 18,105  | 56              |  |  |
| Joya Hotel                     | 9             | 1,760   | 0               |  |  |
| Blossom House                  | 29            | 1,420   | 30              |  |  |
| Grand Mercure Hotel            | 7             | 1,485   | 6               |  |  |
| Steigenberger Hotels & Resorts | 51            | 12,239  | 12              |  |  |
| MAXX                           | 5             | 777     | 6               |  |  |
| Jaz in the City                | 2             | 424     | 2               |  |  |
| Others                         | 2<br><b>6</b> | 1,586   | 2               |  |  |
| Other hotels                   | 6             | 1,586   | 2               |  |  |
| Total                          | 7,126         | 692,284 | 2,734           |  |  |

## Number of Hotels in Operation 在营酒店数量

|                               | As of 12/31/2020 | As of 3/31/2021 | As of<br>6/30/2021 |
|-------------------------------|------------------|-----------------|--------------------|
| Economy hotels                | 4,376            | 4,397           | 4,465              |
| HanTing Hotel                 | 2,780            | 2,767           | 2,834              |
| Hi Inn                        | 439              | 436             | 430                |
| Elan Hotel                    | 938              | 972             | 976                |
| Ibis Hotel                    | 205              | 208             | 211                |
| Zleep Hotel                   | 14               | 14              | 14                 |
| Midscale hotels               | 1,949            | 2,005           | 2,146              |
| Ibis Styles Hotel             | 69               | 70              | 78                 |
| Starway Hotel                 | 455              | 453             | 477                |
| JI Hotel                      | 1,105            | 1,137           | 1,203              |
| Orange Hotel                  | 320              | 345             | 360                |
| CitiGo Hotel                  |                  |                 | 28                 |
| Upper midscale hotels         | 358              | 374             | 406                |
| Crystal Orange Hotel          | 114              | 121             | 129                |
| Manxin Hotel                  | 61               | 63              | 68                 |
| Madison Hotel                 | 22               | 25              | 31                 |
| Mercure Hotel                 | 104              | 108             | 117                |
| Novotel Hotel                 | 12               | 12              | 13                 |
| Intercity Hotel               | 45               | 45              | 48                 |
| Upscale hotels                | 101              | 100             | 103                |
| Joya Hotel                    | 10               | 10              | 9                  |
| Blossom House                 | 28               | 27              | 29                 |
| Grand Mercure Hotel           | 7                | 7               | 7                  |
| Steigenberger Hotels & Resort | 49               | 49              | 51                 |
| MAXX                          | 5                | 5               | 5                  |
| Jaz in the City               | 2                | 2               | 2                  |
| Others                        | 5                | 5               | 6                  |
| Other hotels                  | 5                | 5               | 6                  |
| Total                         | 6,789            | 6,881           | 7,126              |

## Number of Rooms in Operation 在营房间数量

|                               | As of      | As of     | As of     |
|-------------------------------|------------|-----------|-----------|
|                               | 12/31/2020 | 3/31/2021 | 6/30/2021 |
| Economy hotels                | 361,435    | 363,494   | 370,297   |
| HanTing Hotel                 | 254,106    | 255,385   | 260,252   |
| Hi Inn                        | 25,282     | 25,228    | 25,419    |
| Elan Hotel                    | 58,753     | 59,319    | 60,645    |
| Ibis Hotel                    | 21,633     | 21,901    | 22,320    |
| Zleep Hotel                   | 1,661      | 1,661     | 1,661     |
| Midscale hotels               | 218,553    | 224,709   | 241,370   |
| Ibis Styles Hotel             | 7,992      | 8,119     | 9,046     |
| Starway Hotel                 | 38,657     | 38,110    | 39,524    |
| JI Hotel                      | 135,737    | 139,943   | 148,008   |
| Orange Hotel                  | 36,167     | 38,537    | 40,285    |
| CitiGo Hotel                  |            |           | 4,507     |
| Upper midscale hotels         | 53,288     | 55,409    | 60,926    |
| Crystal Orange Hotel          | 15,400     | 16,240    | 17,517    |
| Manxin Hotel                  | 6,009      | 6,155     | 6,764     |
| Madison Hotel                 | 2,950      | 3,850     | 4,745     |
| Mercure Hotel                 | 17,486     | 17,846    | 19,786    |
| Novotel Hotel                 | 3,387      | 3,387     | 3,579     |
| Intercity Hotel               | 8,056      | 7,931     | 8,535     |
| Upscale hotels                | 17,351     | 17,374    | 18,105    |
| Joya Hotel                    | 1,842      | 1,842     | 1,760     |
| Blossom House                 | 1,249      | 1,272     | 1,420     |
| Grand Mercure Hotel           | 1,485      | 1,485     | 1,485     |
| Steigenberger Hotels & Resort | 11,574     | 11,574    | 12,239    |
| MAXX                          | 777        | 777       | 777       |
| Jaz in the City               | 424        | 424       | 424       |
| Others                        | 1,535      | 1,526     | 1,586     |
| Other hotels                  | 1,535      | 1,526     | 1,586     |
| Total                         | 652,162    | 662,512   | 692,284   |